# Technical Brief

# GENERAL

The Badger Meter Model 3000 Flow Monitor is an economical full featured compact unit designed for flow measurement applications, and general hydronic thermal transfer systems. Outputs include one mechanical relay and one solid-state pulse output, both featuring unit/pulse and set-point control independently based on flow or total readings. Also driven by the same variables, an optional Analog 4-20mA or 0-20mA output is provided. Additionally, the optional USB, RS-485 MODBUS, and BACnet/MSTP provide high-level communication.

A two line by 16-character 3/8" high backlit LCD display is configured by the user to display flow rate, flow total. In addition to many pre-programmed units of measure, many custom units can be created during field set-up.

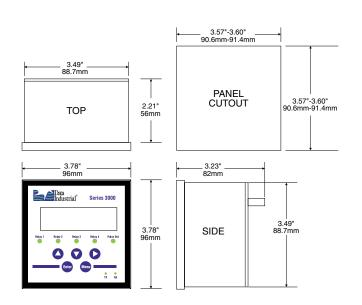
The flow sensor input features flexible scaling options and signal type selections that permit the use of most Badger Meter sensors, or other frequency sine/pulse or linear analog devices.

# PROGRAMMING

Programming is very easy and can be done using the five front panel push buttons, or by using Windows<sup>®</sup> based software via a USB port.

# OPTIONS

NEMA4x panel mount conforms to DIN standard 96 mm x 96 mm for meter size and cutouts. NEMA4x wall mount is available as an option.

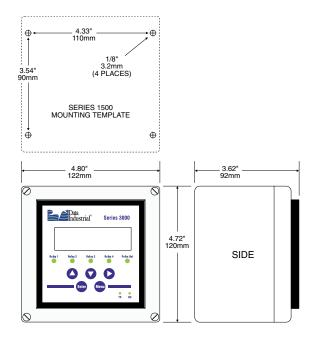






Advanced features include the following:

- Infinite Impulse Response Filter (IIRF) smoothes the flow rate, temperature, and energy rate calculations. This proprietary smoothing software provides accurate calculations by compensating for a wide variety of flow signal variables.
- 2. Password restricted access to programming, reset total, or both.
- 3. Non-volatile memory of totals and field configuration, without need for battery backup.
- Efficient switching power supply permits 12-24VAC/DC operations.



#### Flow Sensor Inputs

low bensor mp							
Туре	Threshold	Signal Limit	Frequency	Pull-up	Impedance	Aux. Power	Calibration
Pulse-DI	2.5 VDC	30VDC	0.4Hz to10kHz	1K to12VDC	-	12VDC@30mA	K + Offset
Pulse-K Factor	2.5 VDC	30VDC	0.4Hz to10kHz	-	-	12VDC@30mA	Pulse/Gal
Pull-up-K Factor	2.5 VDC	30VDC	0.4Hz to10kHz	1K to12VDC	-	12VDC@30mA	Pulse/Gal
Sine-K Factor	10mVPP	30VDC	0.4Hz to10kHz	-	10k Ω	12VDC@30mA	Pulse/Gal
Analog – 4-20mA	-	50mA Fused	-	-	100 Ω	12VDC@30mA	Linear
Analog – 0-20mA	-	50mA Fused	-	-	100 Ω	12VDC@30mA	Linear
Analog – 0-1 VDC	-	30VDC	-	-	100k Ω	12VDC@30mA	Linear
Analog – 0-5 VDC	-	30VDC	-	-	100k Ω	12VDC@30mA	Linear
Analog – 0-10 VDC	-	30VDC	-	-	100k Ω	12VDC@30mA	Linear

Rate Units of Measure: GPM; gal/sec; gal/hr; Mgal/day; LPS; LPM; LPH; ft3/Sec; ft3/min; ft3/hr;m3/sec; m3/min; m3/hr; acre-ft/sec; acre-ft/min; acre-ft/hr; bbl/sec; bbl/min; bbl/hr; and field programmed custom units 0.00 to 999999999

Total Units: gallons; Mgal; liters; ft3; m3; acre-ft; bbl; and field programmed custom units 0.00 to 999999999

# SPECIFICATIONS

Voltage 12-24 VDC / VAC (Limit: 8-35VDC) (Limit: 8 – 28VAC)

DC current draw (~280mA) AC power rating (~5 VA)

#### Display

16 character by two line alphanumeric dot matrix 7.95mm high backlit LCD

# **Operating Temperature**

-20°C to +70°C Storage Temperature -30°C to +80°C

## Dimensions

Panel Mount: 3.78"W x 3.78"H x 3.23"D (96mm x 96mm x 63mm) Wall Mount: 4.80"W x 4.72"H x 3.63"D (120mm x 120mm x 92mm) Weight: panel mount 12 oz

## **Pulse and Relays**

Both pulse and relay are fully functional as either totalizing, or set-point outputs.

## **Pulse Electrical**

1 Amp @ 35VDC/ 30VAC Closed: 0.5Ω @ 1 AMP Open: >10<sup>8</sup>Ω

#### **Relay Electrical**

Resistive load: 5Amp@120VAC/30VDC Inductive load: 1Amp@120VAC/30VDC

#### Pulse/Unit Volume (Totalizer)

Driving Source: flow total; Btu total Units: any predefined or custom unit Rate: 1 Pulse per 1.0000000 to 99999999 units Contact Time: 1 to 9999 mS

## Set-Point (Alarm)

Driving Source: flow rate; Btu rate; temperature 1; temperature 2, delta T Units: Any predefined or custom unit Set-Point: 1.0000000 to 999999999 Delay to Set: 1 to 9999 Seconds Release-Point: 1.0000000 to 999999999 Delay to Release: 1 to 9999 seconds

#### **Optional Analog Output**

Driving Source: flow rate; PID control Range: 4-20mA; 0-20mA (isolated current sinking or sourcing) Sinking: 30VDC @ 0mA maximum; 3 volts @ 20mA minimum Sourcing: 600 W maximum load

#### **USB** Communication


Provides complete access to all programming and operation features. **Requirements:** USB 2.0 A to Mini-B 5-Pin Cable (example: SYSONIC model UAM56 GWT/B)

#### **RS-485** Communication

Supports: Modbus and BACnet/MSTP

## Accessories

Programming kit Wall mount kit



## Model 3000 Ordering Matrix

Windows® is a registered trademark of Microsoft Corporation.



Please see our website at **www.dataindustrial.com** for specific contacts.

Copyright © Badger Meter, Inc. 2008. All rights reserved.

Due to continuous research, product improvements and enhancements, Badger Meter reserves the right to change product or system specifications without notice, except to the extent an outstanding contractual obligation exists.



BadgerMeter, Inc. P.O. Box 581390, Tulsa, Oklahoma 74158 (918) 836-8411 / Fax: (918) 832-9962 www.dataindustrial.com